# SUPERVISION DISTRICT Supporting the Chester, Deep River, Essex and Region 4 Schools

2023-2024 BUDGET REQUEST BUDGET WORKSHOP #1 January 11, 2023



A Mission-Driven Learning Community with a PK-12 Line of Sight

Brian J. White, Superintendent of Schools

Dr. Sarah Brzozowy, Ed.D, Assistant Superintendent

Sarah Smalley, Director of Pupil Services

Robert Grissom, Finance Director



## 2023-2024 School Year Budget Request

## **SUPERVISION DISTRICT**

TABLE OF CONTENTS	PAGE
Supervision District	1
Strategic Priorities	2
Average Daily Membership	3
Enrollment Projection	4
Budget Pie Chart Summary	5
Budget Summary	6
Budget by Object Code	7 - 11
Staffing Projection	12
Town Budget Allocation	13 - 18



## 2023-2024 School Year Budget Request

### **SUPERVISION DISTRICT**

What is the Supervision District?

The Boards of Education of Chester, Deep River, Essex, and Region 4 endeavor to work together as multiple Boards of Education to support the Region's mission and strategic goals. High-achieving school districts intentionally align school goals, district goals, and Board goals to cultivate a mission-driven organization. The development of a cohesive educational program pre-kindergarten through grade twelve is a fundamental condition for educational excellence.

The Supervision District is unique to the educational system in Chester, Deep River, and Essex due to the complex multiple-board organizational structure. It is a key element facilitating regional cohesiveness. The Supervision District Committee provides oversight of the budget for the Central Administrative Office, which consists of the Superintendent, Assistant Superintendent, Director of Pupil Services, Director of Technology, and the Finance Director.

The Supervision District provides essential shared services to all of the Region's schools including administrative and fiscal services, curricular organization, professional development, the provision of special services, legal support, personnel services, student transportation, and best practices. The Supervision District also provides teachers and staff who work, or are available to work, in any of the Region's schools such as special education, preschool services, gifted and talented support, summer school, and elementary world language, music, and art teachers.

Chartered through an agreement in 1964 among the Boards of Education of Chester, Deep River, Essex, and Region 4, and modified in 2000, the Supervision District was established to fund those programs and services best shared across our schools. A committee composed of three members each from the Chester, Deep River, Essex, and Region 4 Boards of Education govern the Supervision District. The town Boards of Education govern each town's elementary school. The Region 4 Board of Education governs John Winthrop Middle School and Valley Regional High School. The Supervision District Committee chair rotates annually among the chairs of the Boards of Education.

The annual contributions required for each of the Boards is established by the Supervision committee in accordance with the agreement, and allocates each expense in the approved budget according to an accepted methodology. This methodology includes one or more of the following allocation methods:

- 1.) A 3-way allocation based on elementary student populations
- 2.) A 4-way allocation based on total K-12 student populations
- 3.) 1-way allocation for expenses benefiting only one board
- 4.) Use allocation for expenses which can be segregated by frequency or volume of use.



# 2023-2024 School Year Budget Request SUPERVISION DISTRICT

## **FIVE YEAR STRATEGIC PRIORITIES 2023-2028**

All schools and staff will be dedicated to pursuing and implementing the strategies that the Strategic Planning Team identified as the most crucial to the improvement of student success in our priority identified skills. While the Strategic Plan remains in development with the Boards of Education of Chester, Deep River, Essex, Regional School District No. 4, and the Supervisions District Committee, the agreed upon priorities are:

- 1. Teaching and Learning: To provide each student with high quality classroom instruction to promote successful student outcomes.
- 2. Culture and Climate: To partner with students, staff, and families to maintain a positive learning environment where every child is successful.
- 3. Finance and Operations: Develop and implement practices to ensure effective long-range, strategic financial and operational planning.



## 2023-2024 School Year Budget Request

### SUPERVISION DISTRICT

### Average Daily Membership

### What is Average Daily Membership (ADM)?

The Supervision District provides essential shared services to the Chester, Deep River, Essex, and Region 4 schools. The costs associated with Supervision District are assigned to member districts using a three-way allocation for shared elementary services. A four-way allocation is used for services shared by all member districts including Region 4. The allocations are based on the Average Daily Membership (ADM) among the participating Boards of Education. Preschool special needs students (minus typical peers) are counted and assigned to the home district. Students who are educated out of district are assigned to the home district (special education, vocational agriculture); this does not include students who attend technical high schools or adult education.

Average Daily Membership for the subsequent budget year is determined by the total number of students in each district grades K-6 or 7-12 based upon the Connecticut State Department of Education October 1 census of actual enrollment in the current year.

### Average Daily Membership Calculation for the 2023/2024 Budget

Average Daily Membership based upon a three-way allocation to the elementary districts

	Chester	Deep River	Essex
School Year 2023/2024	32.31%	28.69%	39.00%
School Year 2022/2023	30.63%	30.21%	39.16%
Change	1.68%	-1.52%	-0.16%

Average Daily Membership based upon a four-way allocation to the districts

	Chester	Deep River	Essex	Region 4
School Year 2023/2024	15.77%	14.00%	19.04%	51.19%
School Year 2022/2023	14.23%	14.04%	18.19%	53.54%
Change	1.54%	-0.04%	0.85%	-2.35%

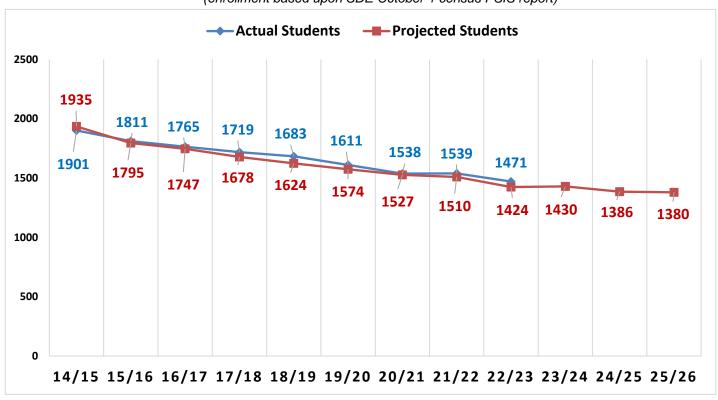


## 2023-2024 School Year Budget Request

### **SUPERVISION DISTRICT**

### Total: Chester, Deep River, Essex, Region 4

Enrollment and Projections (Grades K-12) 2014/15 through 2025/26 (enrollment based upon SDE October 1 census PSIS report)

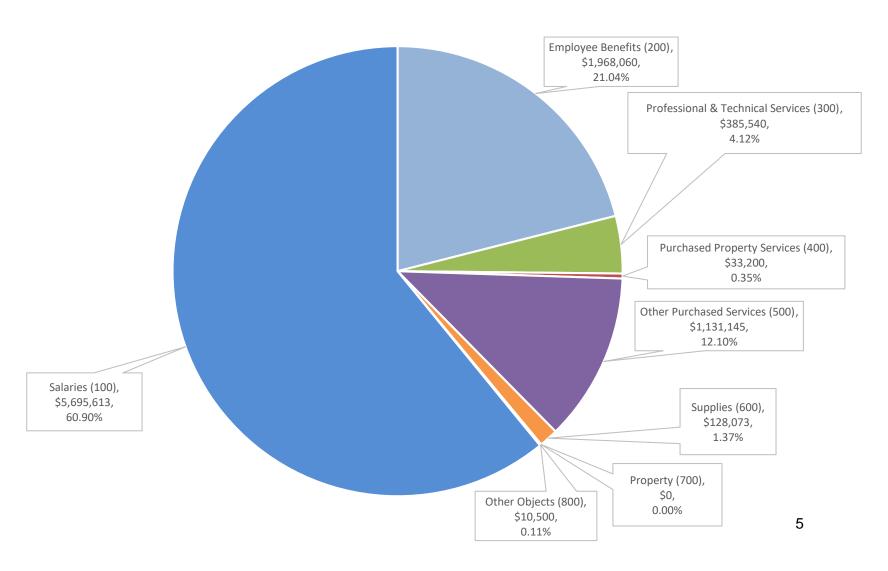


<sup>\*</sup>Pete Prowda projections used for years 14/15 through 20/21

<sup>\*</sup> NESDEC study used for projections for 21/22 through 25/26

### SUPERVISION DISTRICT Chester - Deep River - Essex - Region 4 Proposed Budget for School Year 2023-2024

# 2023-2024 Analysis of Requested Budget by Object Total Budget Request: \$9,352,131



	2020-2021	2020-2021	2021-2022	2021-2022	2022-2023	2023-2024	% Change	\$ Change	
BUDGET SUMMARY EXPENDITURES BY OBJECT	Approved Budget	Actual Expenses	Approved Budget	Actual Expenses	Approved Budget	Requested Budget	over 22/23	over 22/23	Object Description
Salaries (100)	4,849,242	4,580,002	5,056,182	4,848,736	5,406,483	5,695,613	5.35%	289,130	Includes regular and extra compensatory wages for employees
Employee Benefits (200)	1,639,943	1,655,167	1,673,863	1,659,795	1,677,879	1,968,060	17.29%	290,181	Contractual Benefits for employees including medical, life insurance, annuities and FICA/Medicare. Additionally, includes Worker's & Unemployment Compensation
Professional & Technical Services (300)	317,406	287,629	291,177	278,030	372,047	385,540	3.63%	13,493	Legal, consulting, rehabilitative, and professional development services performed by outside contractors.
Purchased Property Services (400)	40,456	26,170	32,300	41,584	26,300	33,200	26.24%	6,900	Expenditures from these accounts are used for upkeep and repairs of school buildings and equipment.
Other Purchased Services (500)	1,005,965	928,688	1,036,514	1,017,446	1,057,708	1,131,145	6.94%	73,437	Expenditures from these accounts are used primarily for student transportation for all districts, communications, travel, and conferences.
Supplies (600)	117,750	71,355	115,150	71,204	101,920	128,073	25.66%	26,153	Includes supplies, materials, textbooks, utilities such as propane heat and diesel fuel for the student buses.
Property (700)	0	0	0	0	0	0	0.00%	0	Funds from these accounts are used for new and replacement equipment.
Other Objects (800)	7,950	8,961	9,300	10,192	9,950	10,500	5.53%	550	These accounts are used to budget for professional memberships.
TOTAL	7,978,713	7,557,972	8,214,486	7,926,987	8,652,287	9,352,131	8.09%	699,844	
SUBTOTAL	7,978,713	7,557,972	8,214,486	7,926,987	8,652,287	9,352,131			
Revenues *	15,000	26,430	15,000	28,900	15,000	15,000			0.00%
GRAND TOTAL	7,963,713	7,531,542	8,199,486	7,898,087	8,637,287	9,337,131			8.09% 699,844

<sup>\*</sup> The regular education typical peers would pay a tuition to participate in the preschool program and miscellaneous revenue.



	BY OBJECT CODE	2020-2021 Approved Budget	2020-2021 Actual Expenses	2020-2021 Surplus (Deficit)	2021-2022 Approved Budget	2021-2022 Actual Expenses	2021-2022 Surplus (Deficit)	2022-2023 Approved Budget	2023-2024 Requested Budget	% Change over 22/23	\$ Change over 22/23	Object Description
OBJE	CT 100 - SALARIES:											
	Administration	948,206	822,934	125,272	955,891	940,286	15,605	978,040	1,153,574	17.95%	175,534	Includes salaries for Superintendent, Asst. Superintendent, Pupil Services Dir, Finance Dir,
												Tech Dir, Facilities Dir, Pupil Services Superv.
5113	Teachers	3,120,606	2,981,466	139,140	3,119,797	2,979,435	140,361	3,249,963	3,414,053	5.05%	164,090	Contractual salaries for special education and special area teachers.
5113	ESL Stipend	0	0	0	5,000	5,000	0	5,100	5,000	-1.96%	(100)	Stipend for a teacher for English Language learning needs for students in the community.
5114	Central Office Staff	502,529	521,931	(19,402)	525,656	528,558	(2,902)	541,425	614,163	13.43%	72,738	Salaries for Central Office Administrative Assitants, HR, and Finance Office staff.
5116	Nurse Coordinator Stipend	3,000	3,000	0	3,000	3,000	0	3,078	3,000	-2.53%	(78)	Stipend for a nurse to coordinate the district-wide nursing staff.
5119	Para Educators	0	0	0	0	2,534	(2,534)	48,934	104,472	113.50%	55,538	Wages for Special Education and Pre-K para- educator positions.
	Managemnt System Admin. & Network Technicians	247,401	210,542	36,859	281,338	236,093	45,245	265,125	283,416	6.90%	18,291	Salary for Management System Administrator and Network Technicians.
	Substitute Teachers	25,000	34,626	(9,626)	30,000	36,205	(6,205)	35,000	2,000	-94.29%	(33,000)	To provide coverage for when Supervision Certified Staff (Pre-K) are absent from school.
5124	Substitute Secretary / Para	500	583	(83)	500	0	500	500	500	0.00%	0	To provide coverage for when secretaries and paras are absent.
5133	ESY Summer School	0	0		133,000	109,852	23,148	105,000	111,935	6.60%	6,935	Wages for Summer School / ESY staff.
5134	Secretary OT	2,000	4,920	(2,920)	2,000	7,772	(5,772)	2,000	2,500	25.00%	500	Required for Central Office Staff as additional needs and projects arise.
5135	Board of Education Clerk	0	0	0	0	0	0	0	1,000	100.00%	1,000	To provide wages for Board of Education Clerk, as needed.
5150	Salaries Under Negotiation	0	0	0	0	0	0	172,318	0	-100.00%	(172,318)	Applicable in 22-23 when all contracts were under negotiation simultaneously.
TOTAL	. SALARIES	4,849,242	4,580,002	269,240	5,056,182	4,848,736	207,446	5,406,483	5,695,613	5.35%	289,130	genaner emananceaery.
OB IF	CT 200 - EMPLOYEE BENEF	ITS:										
	Health Insurance	1,240,364	1,240,299	65	1,217,645	1,217,645	0	1,217,645	1,449,182	19.02%	231,537	To provide contractual health insurance to supervision employees.
	Appropriation: Health Insurance Reserve Fund	40,381	40,381	0	40,381	40,381	0	0	0	0.00%	0	Appropriation: Health Insurance Reserve Fund
	Life Insurance	8,603	6,244	2,359	7,248	6,752	497	7,080	9,080	28.24%	2,000	To provide contractual life insurance to supervision employees.
	MERF - Municipal Employee Retirement Fund	132,517	137,853	(5,336)	164,619	163,725	894	190,320	226,918	19.23%	36,598	To provide contractual contribution to the State's Municipal Employees Retirement Fund for non-certified employees.
5223	FICA/Medicare	118,090	130,304	(12,214)	157,842	147,709	10,133	163,033	181,869	11.55%	18,836	Required by statute for all non-certified personnel and certified personnel hired after 4/1/1986.
5250	Unemployment Compensation	4,000	1,752	2,248	5,000	0	5,000	5,000	5,000	0.00%	0	Payments for actual unemployment claims filed by former Supervision District employees.
5260	Worker's Compensation Insurance	37,988	33,409	4,579	39,127	29,082	10,045	40,301	41,511	3.00%	1,210	Premium payments, required by statute, for all Supervision employees.
5291	Annuities	58,000	64,925	(6,925)	42,000	54,500	(12,500)	54,500	54,500	0.00%	0	Contractual contributions to Supervision District employee annuity agreements.



	BY OBJECT CODE	2020-2021 Approved Budget	2020-2021 Actual Expenses	2020-2021 Surplus (Deficit)	2021-2022 Approved Budget	2021-2022 Actual Expenses	2021-2022 Surplus (Deficit)	2022-2023 Approved Budget	2023-2024 Requested Budget	% Change over 22/23	\$ Change over 22/23	Object Description
OR II	CT 300 - PURCHASED & TEC	HNICAL S	EDVICES:									
_	Instructional Program Improvemen		EKVICEO.									
3322	Prof Development Programs	35,000	16,986	18,014	30,000	26,646	3,354	30,000	30,000	0.00%	0	Services performed by persons to assist teachers and supervisors to enhance the quality of the teaching process. Professional development for PK-12 activities.
	Curriculum Writing	20,000	2,014	17,986	20,000	18,448	1,552	20,000	20,000	0.00%	0	Curriculum development and revision across all content areas.
	Teacher Course Reimbursement	16,385	3,282	13,103	38,504	13,964	24,540	38,997	50,790	30.24%	11,793	Contractual reimbursement for courses.
	TOTAL INSTR. PROGRAM	71,385	22,282	49,103	88,504	59,058	29,446	88,997	100,790	13.25%	11,793	
5330	Other Professional Services Summer School	23,000	4,782	18,218	0	0	0	0	0	0.00%	0	To provide enrichment and remedial support services during the summer.
	Extended School Year Program	0	0	0	0	14,296	(14,296)	25,000	17,000	-32.00%	(8,000)	To provide for licensed outside service providers to meet special student needs during ESY.
	Management Information Systems	151,878	155,301	(3,423)	152,673	157,508	(4,835)	158,650	192,600	21.40%	33,950	Annual license renewals for the District's management information systems, such as MUNIS, Powerschool, Frontline, Google, antivirus, website, and other software applications.
	Legal/Audit/Other Prof Serv	37,500	78,171	(40,671)	50,000	47,167	2,833	54,400	50,150	-7.81%	(4,250)	Legal and Audit services for the Supervision District. Also includes the district-wide medical advisor, retirement consultant, and other advisors.
	Custodial Services	8,642	8,642	0	0	0	0	0	0	0.00%	0	Moved from Salary object in 19/20; a purchased service through Region 4.
	Professional Services	25,000	18,451	6,549	0	0	0	45,000	25,000	-44.44%	(20,000)	To provide outside professional support for Supervision District initiatives.
	TOTAL OTHER PROF SERVICES	246,020	265,347	(19,327)	202,673	218,972	(16,299)	283,050	284,750	0.60%	1,700	
TOT	L PURCH/TECH SERVICES	317,405	287,629	29,776	291,177	278,030	13,147	372,047	385,540	3.63% 13,493		
1017	AL FUNCH/ I EUR SERVICES	317,405	201,029	29,176	291,177	210,030	13,147	312,041	300,040	3.03/0	13,433	-
	l .									1	1	1



	BY OBJECT CODE	2020-2021 Approved Budget	2020-2021 Actual Expenses	2020-2021 Surplus (Deficit)	2021-2022 Approved Budget	2021-2022 Actual Expenses	2021-2022 Surplus (Deficit)	2022-2023 Approved Budget	2023-2024 Requested Budget		\$ Change over 22/23	Object Description
	CT 400 - PURCHASED PROP											
5412	Electricity	7,956	7,388	568	7,800	7,501	299	8,000	12,000	50.00%	4,000	To provide electrical energy to the Central Office.
5430	Repairs & Maintenance											
	General Tech Repairs	3,500	498	3,002	3,500	671	2,829	3,000	2,500	-16.67%	(500)	To provide repairs to technology equipment.
	Instructional Repairs	500	0	500	500	0	500	0	500	100.00%	500	To provide repairs to Special Education equipment.
	Central Office Repairs	15,000	10,099	4,901	10,000	19,384	(9,384)	7,500	10,000	33.33%	2,500	To provide repairs to the Central Office Building.
	Non-Instructional Repairs	1,000	0	1,000	0	0	0	0	0	0.00%	0	To provide repairs to non-instructional district equipment
	TOTAL REPAIRS & MAINT	20,000	10,597	9,403	14,000	20,055	(6,055)	10,500	13,000	23.81%	2,500	
5440	<u>Leases</u> Technology Lease	3,500	5,814	(2,314)	3,500	1,579	1,921	4,800	301,186	6174.71%	296,386	To provide for the total annual lease purchase of
	Technology Lease Proceeds	0	0	0	0	0	0	0	(296,986)	100.00%	(296,986)	technology for the district.  Anticipated direct-bill proceeds from schools for representative share of annual tech lease.
	Central Office Technology Equipment	9,000	2,371	6,629	7,000	12,449	(5,449)	3,000	4,000	33.33%	1,000	Equipment lease agreements for the postage meter and Central Office copy machines.
	TOTAL LEASES	12,500	8,185	4,315	10,500	14,028	(3,528)	7,800	8,200	5.13%	400	meter and communications
		•	·		•			·	·			
TOTA	L PURCH PROPERTY SERVICES	40,456	26,170	14,286	32,300	41,584	(9,284)	26,300	33,200	26.24%	6,900	
OBJE	CT 500 - OTHER PURCHASE	D SERVIC	ES:									
	Daily Transportation	774,034	738,920	35,114	806,031	780,855	25,176	834,242	853,686	2.33%	19,444	Contractual bus service for public elementary, middle and high schools.
5513	Sp Ed. In-District Transportation	131,794	124,440	7,354	131,794	143,928	(12,134)	131,794	163,408	23.99%	31,614	Contractual bus service for special education transportation; increase to 2 Pre-K AM/PM, 1 Pre-K midday, and 2 sp ed other mini buses.
5515	Sp Ed. Extended School Year	26,456	10,861	15,595	28,606	33,569	(4,963)	29,607	30,644	3.50%	1,037	Transportation for mandatory summer program.
5520	Comprehensive Insurance	5,093	4,757	336	5,245	5,046	199	4,899	5,683	16.00%	784	Supervision's portion of premium payments for Property and Liability Insurance.
5530	Communications	35,000	23,744	11,256	30,000	24,747	5,253	25,000	44,167	76.67%	19,167	Includes districtwide telephone, fax and cellular services.
	Advertising	750	4,736	(3,986)	3,000	652	2,348	4,000	3,000	-25.00%	(1,000)	Provides for typical advertising needs related to job postings and RFPs, in local and regional newspapers.
5580	Travel & Conference	0.505	222	0.100	. =0.5		. = -		. =	0.000/	6	
	Professional Development	2,500	380	2,120	1,500	0	1,500	1,500	1,500	0.00%	0	Conferences & training for Supervison District Staff.
	Central Office Travel & Conf	19,500	9,791	9,709	19,500	17,640	1,860	15,000	17,000	13.33%	2,000	Contractual travel and conference allowances for Central Office staff.
	Courier Service	10,838	11,059	(221)	10,838	11,009	(171)	11,666	12,057	3.35%	391	Provides for the inter-building and post office courier service.
	TOTAL TRAVEL & CONF	32,838	21,230	11,608	31,838	28,649	3,189	28,166	30,557	8.49%	2,391	
TOTA	OTHER PURCH SERVICES	1,005,965	928,688	77,277	1,036,514	1,017,446	19,068	1,057,708	1,131,145	6.94%	73,437	



	BY OBJECT CODE	2020-2021	2020-2021	2020-2021	2021-2022	2021-2022	2021-2022	2022-2023	2023-2024	% Change	\$ Change	Object Description
		Approved	Actual	Surplus	Approved	Actual	Surplus	Approved	Requested	over 22/23	over 22/23	
		Budget	Expenses	(Deficit)	Budget	Expenses	(Deficit)	Budget	Budget			
<b>OBJ</b>	CT 600 - SUPPLIES:											
5610	General Supplies											
	Printing & Admin Supplies	2,500	2,470	30	500	637	(137)	515	515	0.00%	0	To provide funds for the printing and distribution of
												regional publications & misc Admin and HR supplies.
	General Office Supplies	15,000	12,872	2,128	12,500	10,287	2,213	12,875	13,150	2.14%	275	To provide the supplies necessary to conduct the business of the Central Office.
	Fiscal Services Supplies	1,000	993	7	1,000	838	162	1,030	2,000	94.17%	970	To provide the forms and supplies necessary for the Finance Office.
	TOTAL GENERAL SUPPLIES	18,500	16,335	2,165	14,000	11,761	2,239	14,420	15,665	8.63%	1,245	
5611	Instructional Supplies											
3011	Occupational Therapy Supplies	600	150	450	600	0	600	600	600	0.00%	0	To provide for consumable materials and other
	Coccapanional Interapy Cappines	550	.00	.00	000	· ·	000	000				supplies necessary for the District's OT services.
	PreK Special Education Supplies	3,000	2,908	92	5,100	707	4,393	5,100	6,100	19.61%	1,000	Consumable materials and other supplies
												necessary to conduct the preschool special
	F : 1 10 1 1 1 2 1 1 2 1 1 2 1 1 2 1 2 1 2	0	•	•		00	(00)	0.000	0.000	22.220/	(4.000)	education program.
	Extended School Year Supplies	0	0	0	0	83	(83)	3,000	2,000	-33.33%	(1,000)	To provide for consumable materials and other supplies necessary to conduct the District's ESY
												program.
	Social Work Services Supplies	250	0	250	250	0	250	250	250	0.00%	0	To provide for consumable materials and other
												supplies necessary for the District's social
												workers.
	Speech & Language Supplies	400	0	400	400	0	400	400	400	0.00%	0	To provide for consumable materials and other
												supplies necessary for the District's speech and language program.
	Staff Recognition	0	0	0	0	0	0	0	0	0.00%	0	To provide for funding for recognition and awards
	Clair (Coognition	ŭ	ŭ	· ·	ŭ	ŭ	ŭ	ŭ	· ·	0.007.0		for staff special achievements.
	TOTAL INSTRUCT SUPPLIES	4,250	3,057	1,193	6,350	790	5,560	9,350	9,350	0.00%	0	·
5040	M:	4.000	•	4.000	4.000	•	4.000	4.000	4.000	0.000/		T
	Maintenance Supplies	1,200	0	1,200	1,000	0	1,000	1,000	1,000	0.00%	0	To provide for maintenance and cleaning supplies for Central Office.
5624	Heating Fuel	5,400	3,287	2,113	5,400	3,383	2,017	5,500	5,500	0.00%	0	To provide gas to heat the Central Office.
5626	Diesel Fuel	87,000	48,675	38,325	87,000	53,349	33,651	70,000	94,008	34.30%	24,008	Fuel necessary for our daily transportation.
	Total Maintenance/Diesel	93,600	51,963	41,638	93,400	56,732	36,668	76,500	100,508	31.38%	24,008	



	BY OBJECT CODE	2020-2021	2020-2021	2020-2021	2021-2022	2021-2022	2021-2022	2022-2023	2023-2024		\$ Change over 22/23	Object Description
		Approved Budget	Actual Expenses	Surplus (Deficit)	Approved Budget	Actual Expenses	Surplus (Deficit)	Approved Budget	Requested Budget	over 22/23	over 22/23	
5641	Textbooks & Workbooks								_			
	Preschool Special Education	500	0	500	500	0	500	500	1,400	180.00%	900	To provide the pre-school SPED program new and replacement textbooks, workbooks and periodicals.
	Social Work Services	0	0	0	0	0	0	250	250	0.00%	0	To provide the social work program new and replacement textbooks, workbooks and periodicals.
	Psychological Services	400	0	400	400	1,921	(1,521)	400	400	0.00%	0	Pupil service programs new and replacement textbooks, workbooks, periodicals and testing supplies.
	TOTAL TEXT & WORKBOOKS	900	0	900	900	1,921	(1,021)	1,150	2,050	78.26%	900	
5642	Professional Books	500	0	500	500	0	500	500	500	0.00%	0	To provide professional materials for staff to support the Central Office.
TOTA	L SUPPLIES	117,750	71,355	46,395	115,150	71,204	43,946	101,920	128,073	25.66%	26,153	
OD II	ECT 700 - PROPERTY:											
	Equipment	0	0	0	0	0	0	0	0	0.00%	0	To provide new and replacement equipment for the Central Office.
TOTA	L PROPERTY	0	0	0	0	0	0	0	0	100.00%	0	
	ECT 800 - OTHER OBJECTS: Dues & Fees											
	Library Dues & Fees	350	180	170	200	325	(125)	350	350	0.00%	0	To provide for Central Office and district-wide annual dues and fees.
	Superintendent's Office	6,500	8,531	(2,031)	8,000	8,967	(967)	8,500	9,050	6.47%	550	To provide for Superintendent's Office annual dues and fees.
	Fiscal Services Dues & Fees	1,100	250	850	1,100	900	200	1,100	1,100	0.00%	0	To provide for Fiscal Services annual dues and fees.
	TOTAL DUES & FEES	7,950	8,961	(1,011)	9,300	10,192	(892)	9,950	10,500	5.53%	550	
TOT 4	OTHER OR ITOTO	7.050	0.004	(4.044)	0.000	40.400	(000)	0.050	40.500	F F00/	550	
IOIA	L OTHER OBJECTS	7,950	8,961	(1,011)	9,300	10,192	(892)	9,950	10,500	5.53%	550	
	TOTAL	7,978,711	7,557,972	420,739	8,214,486	7,926,987	287,499	8,652,287	9,352,131	8.09%	699,844	
	GRAND TOTAL	7,978,711	7,557,972	420,739	8,214,486	7,926,987	287,499	8,652,287	9,352,131			
	Revenues *	15,000	26,430	(11,430)	15,000	28,900	(13,900)	15,000	15,000			
	GRAND TOTAL	7,963,711	7,531,542	432,169	8,199,486	7,898,087	301,399	8,637,287	9,337,131			
		11 (2)			,							8.09%
	* The regular education typical peers wou	iid pay a tuitíon	to participate i	n the prescho	oi program and	miscellaneous	s revenue.					699,844

## **SUPERVISION DISTRICT STAFFING ANALYSIS**

LOCALL	Y FUNDED	21-22 Budget	22-23 Budget	23-24 Request	<u>Adjustments</u>
<b>Position</b>	Description		<u> </u>		· · · · · · · · · · · · · · · · · · ·
5111	Administration				
3111	Administration Superintendent	1.00	1.00	1.00	0.00
	Assistant Superintendent	1.00	1.00	1.00	0.00
	Finance Director	1.00	1.00	1.00	0.00
	Director of Technology	1.00	1.00	1.00	0.00
	Director of Pupil Services	0.90	1.00	1.00	0.00
	Pupil Services Supervisor	1.00	1.00	1.00	0.00
	Facilities Director	0.00	0.00	1.00	1.00
	Total Administration	5.90	6.00	7.00	1.00
5440		5.90	6.00	7.00	1.00
5113	Teachers	0.50	0.50	0.50	0.00
	Art (PK-6)	2.50	2.50	2.50	0.00
	FLES (PK-6)	2.00	2.00	2.00	0.00
	Music (PK-6)	4.60	4.60	4.60	0.00
	PE (PK-6)	2.50	2.50	2.50	0.00
	Media Specialist	2.70	2.70	2.70	0.00
	Special Education (K-6)	11.30	12.30	12.30	0.00
	Behavior Analyst (BCBA) (K-6)	0.70	1.70	1.70	0.00
	Psychologists (PK-12)	2.60	2.60	2.60	0.00
	Social Workers (PK-6)	1.80	1.80	1.80	0.00
	Occupational Therapist (PK-12)	1.40	1.40	1.40	0.00
	Speech & Language (PK-6)	4.30	4.30	4.30	0.00
	Preschool (PK)	3.00	3.00	4.00	1.00
	Total Teachers	39.40	41.40	42.40	1.00
5114	Secretaries/Finance Office Staff	0.00	0.00	0.00	0.00
	Fiscal Services	3.00	3.00	3.00	0.00
	Central Office	4.00	4.00	5.00	1.00
F440	Total Secretaries/Finance Office Staff	7.00	7.00	8.00	1.00
5119	Para-educators	0.00	0.00	4.00	0.00
	Elementary Special Education	0.00	2.00	4.00	2.00
E400	Total Para-educators	0.00	2.00	4.00	2.00
5120	Technology	0.75	0.75	0.75	0.00
	Management System Administrator Technology Integration Specialist	0.75	0.75 0.00	0.75 0.00	0.00 0.00
	Network Technicians	0.00 4.00	4.00	4.00	0.00
	Total Technology Personnel	4.00	4.00 <b>4.75</b>	4.00 <b>4.75</b>	0.00
	Total Technology Personnel	4.75	4.73	4.73	0.00
	TOTAL LOCALLY FUNDED	57.05	C4 4E	CC 4E	F 00
		57.05	61.15	66.15	5.00
GRANT F	FUNDED				
Position	Description				
5111	Administration	0.10	0.00	0.00	0.00
5113	Teachers	1.00	1.00	1.80	0.80
5119	Para-educators - Special Education (PK)	6.50	6.50	6.50	0.00
5119	Para-educators	1.00	1.00	1.00	0.00
-					
	TOTAL GRANT FUNDED	8.60	8.50	9.30	0.80

Revised 1/10/2023 at 9:36 AM



## Regional School District 4

## Chester – Deep River – Essex – Region 4 Proposed Budget for School Year 2023-2024 SUPERVISION DISTRICT

### **Budget Allocation - 2023-2024**

			<u>AD</u>	M Split	Chester	Deep River	Essex	Region #4	Total
			1 District	1	0.00%	0.00%	0.00%	100.00%	100.00%
			Elementary	3	32.31%	28.69%	39.00%	0.00%	100.00%
Obj	Func	Proposed	4 Districts	4	15.77%	14.00%	19.04%	51.19%	100.00%
#	#	Amount	Description						-
100 - SA	LARIES:			•					
5111	1207	119,808	Technology Director	4	18,896	16,778	22,810	61,324	119,808
5111	1215	326,854	Pupil Services	4	51,550	45,773	62,230	167,301	326,854
5111	2321	411,771	Superintendent / Assistant Superintendent	4	64,943	57,665	78,398	210,766	411,771
5111	2510	160,141	Finance Director	4	25,257	22,426	30,490	81,968	160,141
5111	2600	135,000	Facilities Director	4	21,292	18,906	25,703	69,100	135,000
TOTAL	5111	1,153,574	Administration		181,937	161,547	219,631	590,459	1,153,574
5113	1101	199,484	Art	Usage	56,951	75,515	67,018	-	199,484
5113	1104	160,545	Foreign Language	Usage	34,029	34,029	92,487	-	160,545
5113	1109	401,369	Music	Usage	106,200	127,017	168,152	-	401,369
5113	1110	181,028	PE	Usage	73,990	44,488	62,550	-	181,028
5113	1123	215,292	Media Specialist	Usage	47,641	93,187	74,464	-	215,292
5113	1215	836,288	Special Ed	Usage	266,457	274,914	294,917	-	836,288
5113	2135	133,184	Occupational Therapy	Usage	38,846	27,746	38,846	27,746	133,184
5113	2113	157,110	Social Work	Usage	59,571	97,539	-	-	157,110
5113	2140	267,523	Psychological Services	Usage	38,480	34,390	97,539	97,114	267,523
5113	2150	396,138	Speech/Language	Usage	99,022	113,276	183,840	-	396,138
5113	1215	136,544	Related Services - BCBA	4	21,535	19,122	25,997	69,890	136,544
5113	1215	111,935	ESY Teachers *	3	36,168	32,115	43,652	-	111,935
5113	1290	329,548	Pre-Kindergarten	3	106,483	94,550	128,515	-	329,548
TOTAL 5	5113	3,525,988	Teachers		985,373	1,067,888	1,277,976	194,750	3,525,988
5114	2321	614,163	Secretary / Finance Office Staff	4	96,863	86,008	116,932	314,360	614,163
5116	2435	8,000	ESL / Health Services Stipend	4	1,262	1,120	1,523	4,095	8,000
5119	1215	104,472	Para - SpEd	3	33,757	29,974	40,741	-	104,472
5120	2321	57,283	PowerSchool Administrator	4	9,034	8,022	10,906	29,320	57,283
5120	2321	226,133	Network Techs	4	35,665	31,668	43,054	115,747	226,133
5123	1215	2,000	Sub Teachers	3	646	574	780	-	2,000
5124	1215	500	Sub Secty/Aide	3	162	143	195	-	500
5134	2321	2,500	OT Secty/Aides	4	394	350	476	1,280	2,500
5135	2510	1,000	Board of Education Clerk	4	158	140	191	512	1,000
100		5,695,613	Salaries		1,345,251	1,387,434	1,712,405	1,250,523	5,695,613
* FSY P	re-K to 6 = 3-	wav snlit: R4 = 11	% of salaries per individual budget		23.62%	24.36%	30.07%	21.96%	100.00%

A Mission-Driven Learning Community with a PK-12 Line of Sight



# Regional School District 4 Chester – Deep River – Essex – Region 4 Proposed Budget for School Year 2023-2024

### SUPERVISION DISTRICT

Excelle	OKE .			OUI LIVIOIOI	N DIOTITIOT				
				ADM Spli	t Chester	Deep River	Essex	Region #4	Total
				1 District 1	0.00%	0.00%	0.00%	100.00%	100.00%
				Elementary 3	32.31%	28.69%	39.00%	0.00%	100.00%
Obj	Func	Proposed		4 Districts 4	15.77%	14.00%	19.04%	51.19%	100.00%
#	#	Amount	Description						-
<u>200 - B</u>	<b>ENEFITS</b>								
5210	2321	234,534	Supt Office / Admin	4	36,990	32,844	44,653	120,047	234,534
5210	1101	96,006	Art	3	31,021	27,545	37,440	-	96,006
5210	1104	58,941	Foreign Language	3	19,045	16,911	22,985	-	58,941
5210	1109	121,692	Music	3	39,321	34,914	47,456	-	121,692
5210	1110	60,752	PE	3	19,630	17,430	23,692	-	60,752
5210	1215	191,633	Special Education	3	61,920	54,981	74,732	-	191,633
5210	1215	51,752	Occupational Therapy	4	8,162	7,247	9,853	26,489	51,752
5210	1290	131,071	Preschool	3	42,352	37,605	51,114	-	131,071
5210	1215	35,155	Social Work	Usage	13,330	21,825	-	-	35,155
5210	1215	60,941	Psychological Services	4	9,611	8,534	11,603	31,193	60,941
5210	1215	82,974	Speech & Language	3	26,811	23,806	32,358	-	82,974
5210	1215	13,218	Para-Educators	3	4,271	3,792	5,155	-	13,218
5210	2321	124,354	Secretaries / Bookkeepers	4	19,613	17,415	23,676	63,651	124,354
5210	2600	34,456	Media Specialist & Tech	4	5,434	4,825	6,560	17,636	34,456
5210	1207	151,703	Media Specialist & Tech	4	23,926	21,245	28,883	77,649	151,703
		1,449,182	Total Health Insurance		361,437	330,921	420,159	336,665	1,449,182
5214	2321	4,963	Supt / Admin	4	783	695	945	2,540	4,963
5214	1101	218	Art	3	70	63	85	-	218
5214	1104	145	Foreign Language	3	47	42	57	-	145
5214	1109	363	Music	3	117	104	142	-	363
5214	1110	218	PE	3	70	63	85	_	218
5214	1123	218	Media Specialist	3	70	63	85	_	218
5214	1215	266	Paraeducators	4	42	37	51	136	266
5214	1215	870	Special Education	3	281	250	339	_	870
5214	2135	73	Occupational Therapy	4	12	10	14	37	73
5214	1290	290	Preschool	3	94	83	113	-	290
5214	2113	73	Social Work	Usage		46	-	_	73
5214	2140	290	Psychological Services	4	46	41	55	148	290
5214	2150	436	Speech & Language	4	69	61	83	223	436
5214	1207	351	Technology	4	55	49	67	180	351
5214	2321	306	Secretaries / Bookkeepers	4	48	43	58	157	306
		9,080	Total Life Insurance		1,832	1,648	2,178	3,422	9,080
		,			,	, -	, -	•	,



				<u>ADI</u>	M Split	Chester	Deep River	Essex	Region #4	Total
				1 District	1	0.00%	0.00%	0.00%	100.00%	100.00%
			I	Elementary	3	32.31%	28.69%	39.00%	0.00%	100.00%
Obj	Func	Proposed		4 Districts	4	15.77%	14.00%	19.04%	51.19%	100.00%
#	#	Amount	Description							_
5222	1207	22,165	Technology Director		4	3,496	3,104	4,220	11,345	22,165
5222	1207	40,360	•		4	5, <del>4</del> 96 6,365	5,652	7,684	20,658	40,360
5222 5222	2321	92,156	Technology Technician		4					
		•	Admin		•	14,534	12,906	17,546	47,170 36,075	92,156
5222	2321	72,237	Secretary/Bookkeeping Total MERF		4 4	11,393	10,116	13,753	36,975	72,237
		226,918	TOTAL MERF		4	35,789	31,778	43,203	116,148	226,918
5223	1101	3,019	Art		3	975	866	1,177	-	3,019
5223	1104	2,438	Foreign Language		3	788	699	951	-	2,438
5223	1109	5,622	Music		3	1,817	1,613	2,192	-	5,622
5223	1110	2,668	PE		3	862	765	1,040	-	2,668
5223	1123	2,784	Media Specialist		3	900	799	1,086	-	2,784
5223	1215	11,734	Special Education		3	3,791	3,367	4,576	-	11,734
5223	1215	12,911	Occupational Therapy		4	2,036	1,808	2,458	6,609	12,911
5223	1215	4,210	Pre-k		3	1,360	1,208	1,642	-	4,210
5223	1215	2,366	Social Work (1)		Usage	874	1,492	-	-	2,366
5223	2134	230	Nurse		4	36	32	44	118	230
5223	1215	4,634	Psychological Services (2)		4	731	649	882	2,372	4,634
5223	1215	6,482	Speech & Language		4	1,022	908	1,234	3,318	6,482
5223	2321	89,938	Admin / Secretaries / Bookkeeper	rs	4	14,185	12,595	17,123	46,035	89,938
5223	1116	230	Substitute Teachers		3	74	66	90	-	230
5223	1207	28,655	Technology		4	4,519	4,013	5,456	14,667	28,655
5223	2321	2,265	Summer School		4	357	317	431	1,159	2,265
5223	2321	1,683	PD & Curriculum Writing		4	265	236	320	861	1,683
	•	181,869	Total FICA / Medicare			34,594	31,433	40,704	75,139	181,869
Unemple	oyment & \	Worker's Com	npensation:							
5250 &	2321	46,511	Workers Comp/Unemployment Comp	omn	4	7,336	6,513	8,855	23,807	46,511
5291	2310	54,500	Admin Annuities	omp	4	8,596	7,632	10,376	27,896	54,500
200		1,968,060	Employee Benefits			449,582	409,925	525,476	583,077	1,968,060
		, , ,	% of benefits per individ	lual budget		22.84%	20.83%	26.70%	29.63%	100%



## Regional School District 4 Chester – Deep River – Essex – Region 4 Proposed Budget for School Year 2023-2024

### SUPERVISION DISTRICT

Proposed	1 District	// Split 1	Chester 0.00%	Deep River	Essex	Region #4	Total
Proposed		1	0.009/	2 2221			
Proposed			0.00%	0.00%	0.00%	100.00%	100.00%
Proposed	Elementary	3	32.31%	28.69%	39.00%	0.00%	100.00%
rioposeu	4 Districts	4	15.77%	14.00%	19.04%	51.19%	100.00%
Amount	Description						
SED SERVICES	•						
		4			•		30,000
•		4	3,154	•	3,808	10,237	20,000
50,790	Teacher Course Reimbursement	3	16,411	14,572	19,807	-	50,790
-	Summer School	4	-	-	-	-	-
17,000	ESY Program	4	2,681	2,381	3,237	8,701	17,000
192,600	Technology	4	30,376	26,972	36,669	98,583	192,600
50,150	Legal /Audit	4	7,909	7,023	9,548	25,669	50,150
-	Custodial	4	-	-	-	-	-
25,000	Consultants	4	3,943	3,501	4,760	12,796	25,000
385,540	Purchased Services		69,207	61,451	83,540	171,342	385,540
	% of purchased services per individual budget		17.95%	15.94%	21.67%	44.44%	100%
SED PROPERT	Y SERVICES:						
00 12,000	Electricity	4	1,893	1,680	2,285	6,142	12,000
2,500	General Tech Repairs	4	394	350	476	1,280	2,500
500	Speech Repairs	4	79	70	95	256	500
10,000	Central Office Building	4	1,577	1,400	1,904	5,119	10,000
	Non-Instructional (Fiscal)	4	-	-	-	-	-
21 8,200	Copy Machine	4	1,293	1,148	1,561	4,197	8,200
33,200	Purchased Property Services		5,236	4,650	6,321	16,993	33,200
% of pure	chased property services per individual budget		15.77%	14.00%	19.04%	51.18%	100%
	30,000 20,000 50,790 - 17,000 192,600 50,150 - 25,000 385,540  SED PROPERT 0 12,000 0 2,500 10,000 0 - 11 8,200 33,200	20,000 Summer Curriculum 50,790 Teacher Course Reimbursement - Summer School 17,000 ESY Program 192,600 Technology 50,150 Legal /Audit - Custodial 25,000 Consultants  385,540 Purchased Services % of purchased services per individual budget  SED PROPERTY SERVICES: 10 12,000 Electricity 17 2,500 General Tech Repairs 10 500 Speech Repairs 11 10,000 Central Office Building 11 8,200 Copy Machine	30,000   Prof Development Programs   4   20,000   Summer Curriculum   4   50,790   Teacher Course Reimbursement   3   - Summer School   4   17,000   ESY Program   4   192,600   Technology   4   50,150   Legal /Audit   4   - Custodial   4   25,000   Consultants   4     385,540   Purchased Services   % of purchased services per individual budget   SED PROPERTY SERVICES:   10   12,000   Electricity   4   4   7   2,500   General Tech Repairs   4   4   7   2,500   Speech Repairs   4   7   4   7   2,500   Central Office Building   4   7   10,000   Central Office Building   4   7   8,200   Copy Machine   4   33,200   Purchased Property Services   4   4   4   4   4   4   4   4   4	30,000   Prof Development Programs   4   4,731	30,000   Prof Development Programs   4   4,731   4,201	30,000   Prof Development Programs   4   4,731   4,201   5,712   20,000   Summer Curriculum   4   3,154   2,801   3,808   50,790   Teacher Course Reimbursement   3   16,411   14,572   19,807   - Summer School   4   -   -   -   -   -   -   -   -   -	30,000



				<u>AD</u>	M Split	Chester	Deep River	Essex	Region #4	Total
				1 District	1	0.00%	0.00%	0.00%	100.00%	100.00%
			E	lementary	3	32.31%	28.69%	39.00%	0.00%	100.00%
Obj	Func	Proposed		4 Districts	4	15.77%	14.00%	19.04%	51.19%	100.00%
#	#	Amount	Description							
500 - O	THER PU	RCHASED SE	ERVICES:							
5510	2700	853,686	Daily Transportation		Usage	117,638	117,638	208,641	409,769	853,686
5513	2700	163,408	2 Mini Bus (SpEd)		3	52,800	46,883	63,725	-	163,408
5515	2700	30,644	SpEd Trips & Summer School		3	9,902	8,792	11,950	_	30,644
5520	2310	5,683	Insurance		4	896	796	1,082	2,909	5,683
5530	2321	44,167	Communications		4	6,966	6,185	8,409	22,607	44,167
5540	2321	3,000	Advertising		4	473	420	571	1,536	3,000
5580	2213	1,500	Travel - Prof. Development		4	237	210	286	768	1,500
5580	2321	17,000	Travel - Superintendent's Office		4	2,681	2,381	3,237	8,701	17,000
5580	2321	12,057	Courier Service		4	1,902	1,688	2,296	6,171	12,057
500		1,131,145	Other Purchased Services			193,495	184,993	300,196	452,461	1,131,145
		% of c	other purchased services per individu	ual budget		17.11%	16.35%	26.54%	40.00%	100%
600 - S	UPPLIES:	<u>.</u>								
5610	2310	515	Publish Regional Publication		4	81	72	98	264	515
5610	2321	13,150	General Office Supplies		4	2,074	1,842	2,504	6,731	13,150
5610	2510	2,000	Fiscal Svcs		4	315	280	381	1,024	2,000
5611	1215	600	Occupational Therapy		4	95	84	114	307	600
5611	1290	6,100	Pre-K SpEd		3	1,971	1,750	2,379	-	6,100
5611	1215	2,000	Summer School		3	646	574	780	-	2,000
5611	1215	-	Special Education		4	-	-	-	-	-
5611	2113	250	Social Work		3	81	72	97	-	250
5611	2150	400	Speech & Language		3	129	115	156	-	400
5613	2600	1,000	Maintenance Supplies		4	158	140	190	512	1,000
5624	2600	5,500	Heating Fuel		4	867	770	1,047	2,815	5,500
5626	2700	94,008	Transportation Fuel		Usage	11,751	11,751	23,502	47,004	94,008
5641	1290	1,400	Pre-K SpEd		3	452	402	546	-	1,400
641	2113	250	Social Work		3	81	72	97	-	250
5641	2140	400	Psych Svcs		4	63	56	76	205	400
5642	2321	500	Professional Books		4	79	70	95	256	500
600		128,073	Supplies			18,844	18,049	32,063	59,117	128,073
			% of supplies per individu	ual budget		14.71%	14.09%	25.04%	46.16%	100%



## Regional School District 4

## Chester – Deep River – Essex – Region 4 Proposed Budget for School Year 2023-2024

### SUPERVISION DISTRICT

Excellen								
			ADM Spl		Deep River	Essex	Region #4	Total
			1 District 1	0.00%	0.00%	0.00%	100.00%	100.00
			Elementary 3	32.31%	28.69%	39.00%	0.00%	100.00
Obj	Func	Proposed	4 Districts 4	15.77%	14.00%	19.04%	51.19%	100.00
#	#	Amount	Description					
00 - PF	ROPERTY	<u>:</u>						
5730	2510	-	Technology 4	_	-	-	-	-
Т	OTAL	-		-	-	-	-	-
700		_	Property	_	_	_	_	_
			% of property per individual budget	0%	0%	0%	0%	0%
00 - O1	THER OB	JECTS:						
5810	2222	350	Library Co-op 4	55	49	66	179	35
5810	2321	9,050	Superintendent's Office 4	1,427	1,267	1,723	4,632	9,05
5810	2510	1,100	Fiscal Services 4	173	154	209	563	1,10
800		10,500	Other Objects	1,656	1,470	2,000	5,373	10,50
			% of other objects per individual budget	15.77%	14.00%	19.05%	51.18%	100%
		9,352,131	TOTAL 22-23 REQUESTED EXPENDITURES	2,083,270	2,067,973	2,662,001	2,538,887	9,352,13
			Additional Services	_	_	_		_
		(15,000)		(4,847)	(4,304)	(5,850)	-	(15,00
		9,337,131	GRAND TOTAL 22-23 REQUESTED BUDGET	2,078,424	2,063,669	2,656,151	2,538,887	9,337,13
			% of total per individual budget	22.26%	22.10%	28.45%	27.19%	100%
				Chester	Deep River	Essex	Region 4	
			2023-2024 Supervision District Allocatio		2,067,973	2,662,001	2,538,887	9,352,13
			2023-2024 Supervision District Allocatio		2,046,656	2,383,815	2,429,851	8,652,28
			II ZUZZ-ZUZJ AIIUCALIU	1,731,304	2,070,000			
			\$ Change over 2022-202	3 291,306	21,317	278,186	109,035	699,84

# Supervision District

Supporting the Chester, Deep River, Essex and Region 4 Schools

2023-2024 Draft Budget Request Budget Workshop #1 Wednesday, January 11, 2023

## **Budgetary Considerations FY 2023-24**

- Identifying System Needs
- Zero-Based Budgeting
- Contractual Cost Increases & Ongoing Negotiations
- COVID-19 / Pandemic Impact (Fiscal Experience, Ongoing Recovery Needs)
- Inflationary Concerns
  - Health Insurance
  - Utilities
  - Fuel

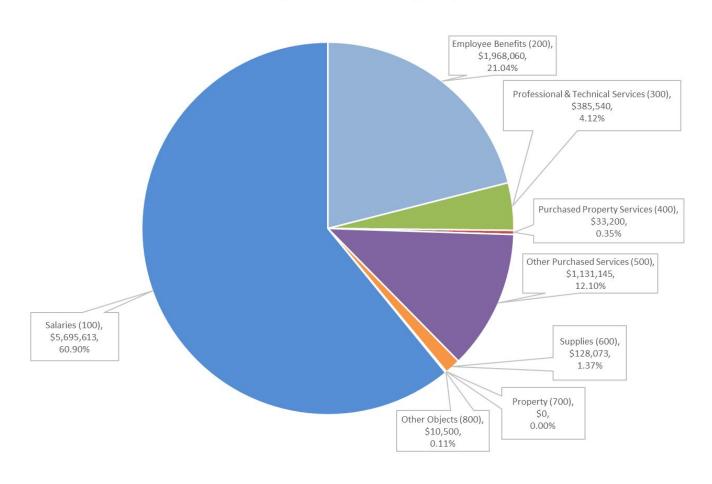
## **Proposed Supervision District Budget**

\$9,352,131

Increase of \$699,844 (8.09%)

## **Proposed Supervision District Budget FY 2023-24**

2023-2024 Analysis of Requested Budget by Object Total Budget Request: \$9,352,131



## Major Budget Drivers & Cost Savings FY 2023-24

## Contractual Changes

- Salary & Benefit Increases
- Transportation
- Utility Costs

## **New Initiatives**

- Additional Staff Requests
- Teacher Evaluation Platform
- Facilities Master Planning

## **Cost Savings**

- Professional Services
- ESY Services

## Other Highlights

- Reallocate Substitute Teacher Costs
- Relocate Tech Lease Agreement

## Major Budget Drivers & Cost Savings FY 2023-24

	\$ Change over FY2023	% of Total Change over FY2023
TOTAL	699,844	8.09%
Contractual		
Salaries & Wages - Existing Staff	41,846	0.48%
Benefits - Existing Staff	133,559	1.54%
Transportation	41,151	0.48%
Diesel Fuel for Transportation	24,008	0.28%
Electricity	4,000	0.05%
Total Contractual	244,564	2.83%
New Initiatives		
Staffing (K-12 Facilities Director, 1.0 Certified Pre-K, 1.0 Non-Cert. Pre-K, 1.0 Non-Cert. Central Office)	279,784	3.23%
Benefits Costs - Four New Staffing Requests	156,622	1.81%
Teacher Evaluation & Development Software & Training	25,000	0.29%
Facilities Master Planning Consultations	25,000	0.29%
Pre-K Expansion to Full Day Program - Transportation, Supplies & Materials	12,844	0.15%
Total New Initiatives	499,250	5.77%
Savings		
Professional Services	(45,000)	-0.52%
Summer School Services	(8,000)	-0.09%
Total Savings	(53,000)	-0.61%
Reallocations		
Substitute Teachers	(32,500)	-0.38%
Tech Lease	-	0.00%
Total Reallocations	(32,500)	-0.38%
Other Objects		
Total Other Objects	41,530	0.48%
TOTAL	699,844	8.09%

## **Budget Timeline & Other Key Dates**

- January 11: Supervision District Budget Workshop #1
- January 18: Supervision District Budget Workshop #2
- **January 30:** Present proposed Supervision District 2023-2024 budget at Public Hearing
- **February 23:** Supervision District meeting and possible Vote to approve 2023-2024 Supervision District budget
- **February 23**: Joint Board of Education Meeting, presentation of combined budget request, and possible Vote to approve 2023-2024 Supervision District budget